



AUTHORIZED DISTRIBUTOR

P700

SPECIFICATIONS

- Rugged Design for Harsh Environments
- Versatile Packaging Design
- Low and High Level Output Signals
- Intrinsic Safety Approval to Exial Ic T4
- High Overpressure Capability

P700 series pressure transducers are designed for high reliability and stability. The all welded construction incorporates a double cantilever beam with bonded foil strain gauges. Coupling to the pressure diaphragm via a force rod, gives excellent thermal isolation from the fluid or gas being measured. High overload protection is an integral part of the design. These units are capable of sensing extremely small changes of applied pressure and are relatively insensitive to vibration, altitude and shock.

For parts requiring RoHS compliance, please contact factory.

Page 1

FEATURES

- ◆ Low and High Level Output
- All Welded Construction
- High Pressure Overload Protection
- Pressure Ranges 0-10,000 PSI (0.7 to 700 bars)
- 2 Wire 4-20 mA Option BASEEFA and Cenelec Approval Class Ex ia Ilc T4

APPLICATIONS

- Hydraulic Pressure Monitoring
- Torpedo Depth Sensing
- Vehicle Brake System Monitoring
- Military and Commercial Aircraft

PERFORMANCE SPECS

Low Level Output		·	
Model Number	P711/9	P721/4	P701/9
InputSupply	10VDC/AC RMS	10VDC/AC RMS	10VDC/AC RMS
Voltage (Max)	12V	12V	12 V
Impedance (ohms)	350	350	350
	±5%	±5%	±5%
Current	-	-	-
Outputat+25°C			
Full Range Output with 1 metre cable	25mV, ±2%	25mV, ±2%	25mV, ±1%
Impedance (ohm)	350, ±5%	350, ±5%	350, ±5%
Current (mA max)	-	-	-
Residual Unbalance % F.R.O.	< ± 2	< ± 2	< ± 1
Accuracy			
Combined Non-Linearity (Typical)	± 0.2	± 0.2	± 0.18
Hysteresis and Non Repeatability % F.R.O.			
(Max)	± 0.2	± 0.5	± 0.3
Combined Thermal M.R.	± 0.03	± 0.03	± 0.02
Zero and Sensitivity Error %F.R.O./ °C			
H.R.	± 0.03	± 0.03	± 0.015
Physical			
Max. Height (L/mm)	64.4	64.4	64.4
Cable version (mm/in.)	83/3.27	83/3.27	83/3.27
Connector version (mm/in.)	83/3.27	83/3.27	83/3.27
Weight (am)	230	230	230

PERFORMANCE SPECS (CONT)

High Level Output					
Model Number	P741/9	P751/9	P761/9	P781/9	P791/9
Input Supply					
Voltage (Max)	10VDC/AC RMS	11-18VDC	18-32VDC	10-36VDC	← 15VDC
Impedance (ohms)	12 V max	-	-	-	-
Current	30-35mA	20-40mA	30-40mA	-	30mA
Outputat+25°C					
Full Range Output with 1 metre					
cable	5V ±1%	2.5V ±1%	5V ±1%	4-20 mA	5.0 ±1%
Impedance (ohm)	<10 ohm	<10 ohm	<10 ohm	Load Resist. 1.0 k	<10 ohm
				max. at 36VDC	
Current (mA max)	5	5	5	-	5
Residual Unbalance % F.R.O.	< ± 1	< ± 2	< ± 1	1 < ± 1	< ± 1
Accuracy					
Combined Non-Linearity (Typical)	± 0.18	± 0.18	± 0.18	± 0.18	± 0.18
Hysteresis and Non Repeatability %					
F.R.O. (Max)	± 0.25	± 0.25	± 0.25	± 0.25	± 0.25
Combined Thermal M.R.	± 0.02	± 0.02	± 0.02	± 0.02	± 0.02
7 10 "" " 5 0/500/					
Zero and Sensitivity Error %F.R.O./	. 0.045	. 0.045	. 0.045	. 0.045	. 0.045
°C H.R.	± 0.015	± 0.015	± 0.015	± 0.015	± 0.015
Physical	91.6	91.6	91.6	91.6	91.6
Max. Height (L/mm)	99/3.90	114/4.49	114/4.49	129/5.07	99/3.90
Cable version (mm/in.) Connector version (mm/in.)	99/3.90	114/4.49	114/4.49	129/5.07	99/3.90
Weight (gm)	250 gm	250 gm	250 gm	250 gm	99/3.90 250 gm
vveigni (gm)	Z30 giii	250 giii	Zou giii	230 giii	Zou giii

COMMON SPECIFICATIONS

Pressure Ranges Gauge or absolute reference

High (psi) 0-75, 100, 150, 200, 250, 350, 500, 750, 1000, 1500, 2000, 2500, 3500, 5000, 7500, 10,000

0-5, 0, 7, 10, 15, 20, 25, 35, 50, 70, 100, 150, 200, 250, 350, 500, 700 (bar)

Medium (psi) 0-10, 15, 20, 25, 35, 50

> 0-0.7, 1.0, 1.5, 2.0, 2.5, 3.5 (bar)

0.6, 1, 1.6, 2.5, 4, 6, 10, 16, 25, 40, 60, 100, 160, 250, 400, 600 DIN (bar)

<5x full range pressure or 12,000 psi whichever is less **Pressure Limit Burst Pressure** >10x full range pressure or 20,000 psi whichever is less

Pressure Media Liquids or gases compatible with 17-4 PH and 17-7 PH stainless steel or Inconel 625

Shunt Calibration 80% ±5% full range pressure

Residual Unbalance <±1% F.R.O. P700 <±2% F.R.O. P720

Temperature Range

Operable -65°F to 250°F (-54°C to 120°C) Compensated 32°F to 212°F (0°C to 100°C)

Humidity

Plug Outlet 95% Relative humidity **Cable Outlet** Immersible to 1000 feet

Acceleration Response < 0.10% F.R.O./g (Medium range)

<0.02% F.R.O./g (High range)

Approx 2.5 kHz for 10 psi to approx 40 kHz for 10,000 psi **Natural Frequency**

Insulation Resistance 500 MOhm at 50 VDC

1. A low current consumption version is available (1000 ohm bridge) at extra cost.

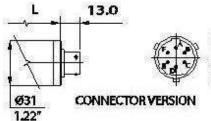
France

CONNECTIONS

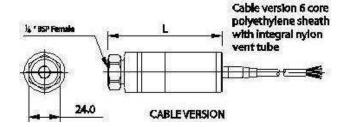
CONNECTIONS:

CABLE CONNECTIONS
RED* PIN A* EXCITATION (+)
WHITE PIN D EXCITATION (-) YELLOW PINB OUTPUT (+)
BLUE* PINC* OUTPUT*(-)
VIOLET PINE } 80% Shunt calibration
GREY PINF

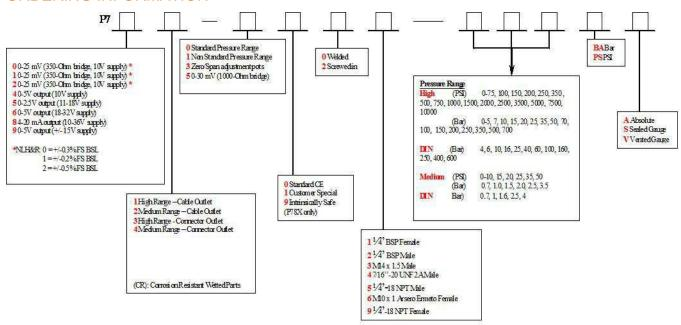
*2 - Wire transmitter connections *0 Volt P791/4



6 way bayonet hermetically sealed MII - C 26482 shell stze 10



ORDERING INFORMATION



NOTE: Unit comes standard with 1 meter of cable.

For a different cable length, add 2 digits "xx" to the end of the configuration above indicating the length desired. Max 20 meters.

The information given herein, including drawings, illustrations and schematics which are intended for illustration purposes only, is believed to be reliable. However, TE Connectivity makes no warranties as to its accuracy or completeness and disclaims any liability in connection with its use. TE Connectivity's obligations shall only be as set forth in TE Connectivity's Standard Terms and Conditions of Sale for this product and in no case will TE Connectivity be liable for any incidental, indirect or consequential damages arising out of the sale, resale, use or misuse of the product. Users of TE Connectivity products should make their own evaluation to determine the suitability of each such product for the specific application.